

22-23 Climate Survey for Campus-based Staff

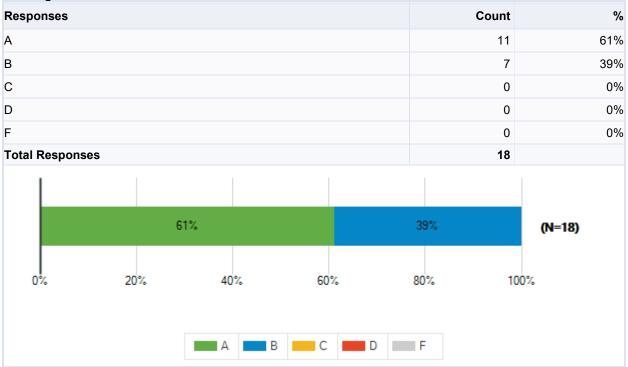
Survey Results

Ray Elementary

Lamar Consolidated ISD February 1 - 22, 2023



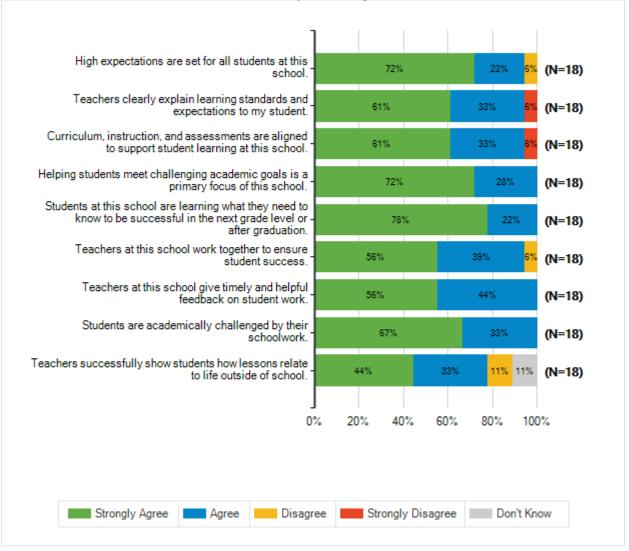
Students receive grades of A, B, C, D or F to report the quality of their work. What grade would you give the overall quality of the education at your school? On this scale, A represents outstanding, C is average and F is failing.



How strongly do you agree or disagree with each of the following statements?

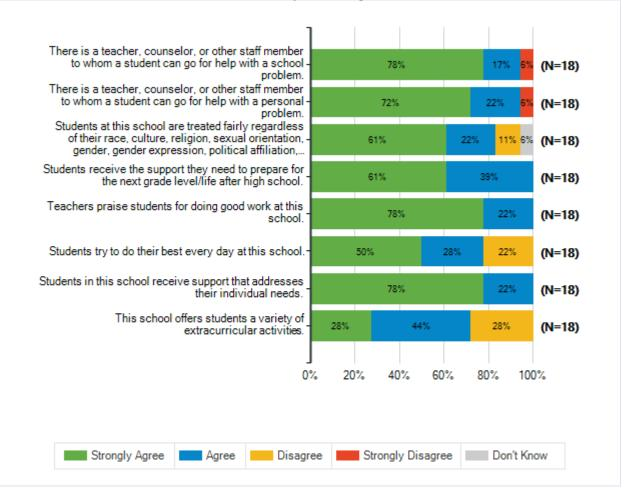
Below are statements about the quality of education your students receive at this school. As you respond, please think about your experiences this school year.

		Strongly Agree	Agree	Disagree	Strongly Disagree	Don't Know	Total Responses
	High expectations are set for	13	4	1	0	0	
(a)	High expectations are set for all students at this school.	72%	22%	6%	0%	0%	18
	Teachers clearly explain	11	6	0	1	0	
(b)	learning standards and expectations to my student.	61%	33%	0%	6%	0%	18
	Curriculum, instruction, and assessments are aligned to	11	6	0	1	0	
(c)	support student learning at this school.	61%	33%	0%	6%	0%	18
	Helping students meet	13	5	0	0	0	
(d)	challenging academic goals is a primary focus of this school.	72%	28%	0%	0%	0%	18
	Students at this school are learning what they need to	14	4	0	0	0	
(e)	know to be successful in the next grade level or after graduation.	78%	22%	0%	0%	0%	18
	Teachers at this school work	10	7	1	0	0	
(f)	together to ensure student success.	56%	39%	6%	0%	0%	18
	Teachers at this school give	10	8	0	0	0	
(g)	timely and helpful feedback on student work.	56%	44%	0%	0%	0%	18
	Students are academically	12	6	0	0	0	
(h)	challenged by their schoolwork.	67%	33%	0%	0%	0%	18
	Teachers successfully show	8	6	2	0	2	
(i)	students how lessons relate to life outside of school.	44%	33%	11%	0%	11%	18



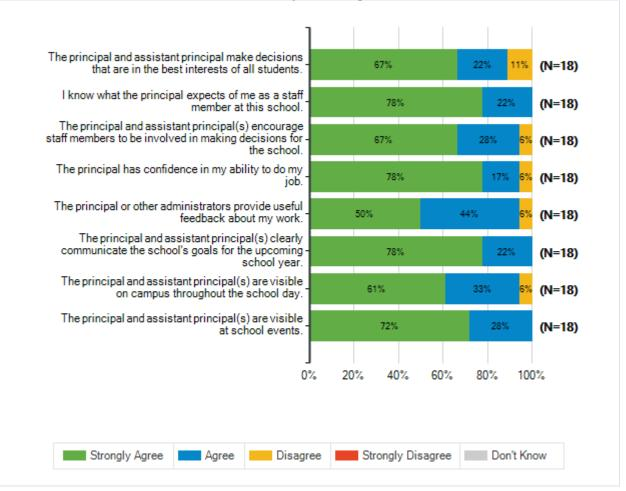
	low are statements about the ur experiences this school ye		udents rece	eive at school.	As you respo	ond, please thi	nk about
		Strongly Agree	Agree	Disagree	Strongly Disagree	Don't Know	Total Responses
	There is a teacher, counselor, or other staff member to	14	3	0	1	0	
(a)	whom a student can go for help with a school problem.	78%	17%	0%	6%	0%	18
	There is a teacher, counselor, or other staff member to	13	4	0	1	0	
(b)	whom a student can go for help with a personal problem.	72%	22%	0%	6%	0%	18
	Students at this school are treated fairly regardless of their race, culture, religion,	11	4	2	0	1	
(c)	sexual orientation, gender, gender expression, political affiliation, physical appearance or ability.	61%	22%	11%	0%	6%	18
	Students receive the support they need to prepare for the next grade level/life after bigh	11	7	0	0	0	
(d)	next grade level/life after high school.	61%	39%	0%	0%	0%	18
	Teachers praise students for	14	4	0	0	0	
(e)	doing good work at this school.	78%	22%	0%	0%	0%	18
	Students try to do their best	9	5	4	0	0	
(f)	every day at this school.	50%	28%	22%	0%	0%	18
	Students in this school receive support that	14	4	0	0	0	
(g)	addresses their individual needs.	78%	22%	0%	0%	0%	18
	This school offers students a	5	8	5	0	0	
(h)	variety of extracurricular activities.	28%	44%	28%	0%	0%	18

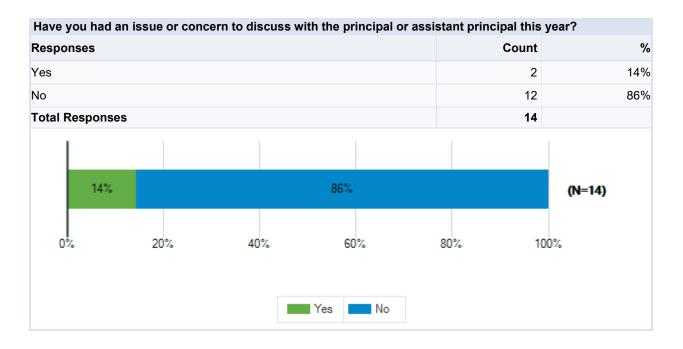
How strongly do you agree or disagree with each of the following statements? Below are statements about the support students receive at school. As you respond, please think at your experiences this school year



How strongly do you agree or disagree with each of the following statements?

		Strongly Agree	Agree	Disagree	Strongly Disagree	Don't Know	Total Responses
	The principal and assistant principal make decisions that are in the best interests of all	12	4	2	0	0	
a)	are in the best interests of all students.	67%	22%	11%	0%	0%	18
	I know what the principal	14	4	0	0	0	
(b)	expects of me as a staff member at this school.	78%	22%	0%	0%	0%	18
	The principal and assistant principal(s) encourage staff	12	5	1	0	0	
(c)	members to be involved in making decisions for the school.	67%	28%	6%	0%	0%	18
	The principal bas confidence	14	3	1	0	0	
d)	The principal has confidence in my ability to do my job.	78%	17%	6%	0%	0%	18
	The principal or other	9	8	1	0	0	
e)	administrators provide useful feedback about my work.	50%	44%	6%	0%	0%	18
	The principal and assistant principal(s) clearly	14	4	0	0	0	
(f)	communicate the school's goals for the upcoming school year.	78%	22%	0%	0%	0%	18
	The principal and assistant	11	6	1	0	0	
g)	principal(s) are visible on campus throughout the school day.	61%	33%	6%	0%	0%	18
	The principal and assistant	13	5	0	0	0	
h)	principal(s) are visible at school events.	72%	28%	0%	0%	0%	18





	bsp nen you have had an issue o	r concern to	n discuss wit	h a school ad	ministrator		
		Strongly Agree	Agree	Disagree	Strongly Disagree	Don't Know	Total Responses
	ha ar aha waa ayailahla ta	0	2	0	0	0	
(a)	he or she was available to talk to you.	0%	100%	0%	0%	0%	2
	he or she was courteous	0	2	0	0	0	
(b)	and listened to your concerns.	0%	100%	0%	0%	0%	2
	he or she responded to	0	2	0	0	0	
(c)	your concerns in a professional manner.	0%	100%	0%	0%	0%	2
	be or obe reached your	0	2	0	0	0	
(d)	he or she resolved your concerns.	0%	100%	0%	0%	0%	2
	не от эте и		i laine to you.		10076		(N-2)
	he or she wa	as available to	otalk to you		100%		(N=2)
	he or she was court	eous and liste	ened to your _ concerns.		100%	((N=2)
	he or she respon	ded to your co professio	oncerns in a onal manner.		100%		(N=2)
	he or sh	e resolved you	ur concerns		100%		(N=2)
			J				
			0%	20% 4	40% 60%	80% 100%	
	Strongly Agree	Agree	Disagre		gly Disagree	Don't Know	

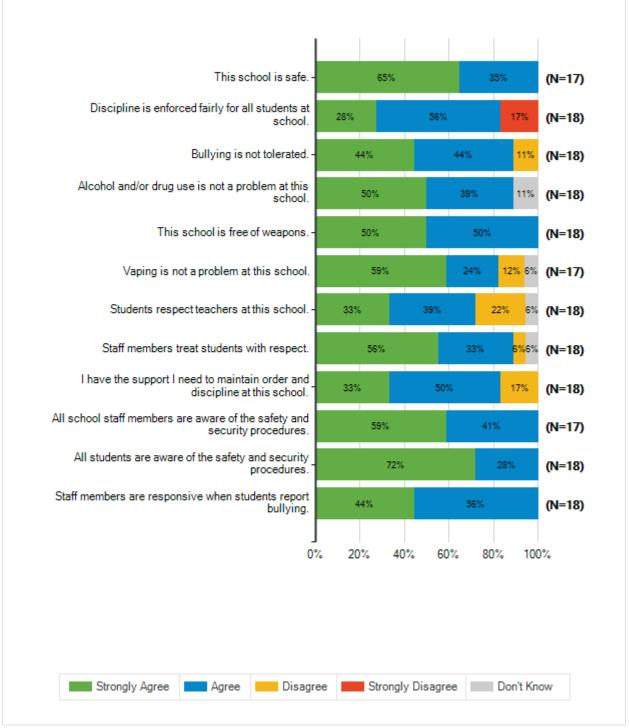
How strongly do you agree or disagree with each of the following statements?

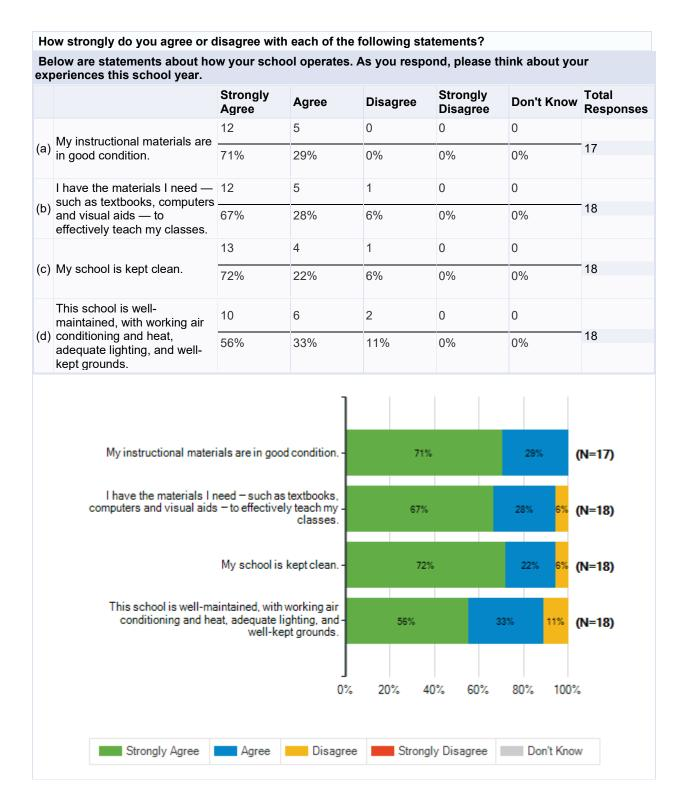
Below are statements related to family engagement. As you respond, please think about your experiences this school year. Strongly Strongly Total Agree Disagree Don't Know Disagree Agree Responses 10 5 1 0 1 I regularly communicate with (a) parents about their child's 17 59% 29% 6% 0% 6% academic achievements. 6 9 0 0 1 Parents support me when (b) addressing an academic 16 38% 0% 0% 6% 56% problem with their child. 6 6 3 0 1 Parents support me when (c) addressing a behavior 16 38% 19% 38% 0% 6% problem with their child. 9 7 0 0 0 Parent input about student (d) learning needs is respected 16 56% 0% 0% 44% 0% and valued at this school. 9 0 0 6 1 Parent input is used to (e) improve instruction at this 16 38% 56% 6% 0% 0% school. I regularly communicate with parents about their 59% 29% 6% (N=17) child's academic achievements. Parents support me when addressing an academic problem 38% 56% (N=16) with their child. Parents support me when addressing a behavior problem 38% 19% 6% (N=16) with their child. Parent input about student learning needs is respected 56% 44% (N=16) and valued at this school. Parent input is used to improve instruction at this 38% 56% (N=16) school. 0% 20% 40% 60% 80% 100% Strongly Agree Strongly Disagree Agree Disagree Don't Know

How strongly do you agree or disagree with each of the following statements?

Below are statements related to safety and behavior. As you respond, please think about your experiences this school year.

		Strongly Agree	Agree	Disagree	Strongly Disagree	Don't Know	Total Responses
		11	6	0	0	0	
(a)	This school is safe.	65%	35%	0%	0%	0%	17
	Discipling is enforced fairly for	5	10	0	3	0	
(b)	Discipline is enforced fairly for all students at school.	28%	56%	0%	17%	0%	18
		8	8	2	0	0	
(c)	Bullying is not tolerated.	44%	44%	11%	0%	0%	18
	Alcohol and/or drug use is not	9	7	0	0	2	
(d)	a problem at this school.	50%	39%	0%	0%	11%	18
	This school is free of	9	9	0	0	0	
(e)	weapons.	50%	50%	0%	0%	0%	18
(6)	Vaping is not a problem at	10	4	2	0	1	17
(f)	his school.	59%	24%	12%	0%	6%	17
	Students respect teachers at	6	7	4	0	1	
(g)	this school.	33%	39%	22%	0%	6%	18
	Staff members treat students	10	6	1	0	1	
(h)	with respect.	56%	33%	6%	0%	6%	18
	I have the support I need to	6	9	3	0	0	
(i)	maintain order and discipline at this school.	33%	50%	17%	0%	0%	18
	All school staff members are	10	7	0	0	0	
(j)	aware of the safety and security procedures.	59%	41%	0%	0%	0%	17
	All students are aware of the	13	5	0	0	0	
(k)	safety and security procedures.	72%	28%	0%	0%	0%	18
	Staff members are	8	10	0	0	0	
(I)	responsive when students report bullying.	44%	56%	0%	0%	0%	18





		Strongly Agree	Agree	Disagree	Strongly Disagree	Don't Know	Total Responses
	Collaboration is encouraged	9	9	0	0	0	
a)	among teachers and staff at this school.	50%	50%	0%	0%	0%	18
	l feel respected and supported by the principal	9	6	3	0	0	
b)	and other administrators at this school.	50%	33%	17%	0%	0%	18
	I feel respected and	11	7	0	0	0	
c)	supported by other teachers at this school.	61%	39%	0%	0%	0%	18
		11	6	1	0	0	
d)	I enjoy working at this school.	61%	33%	6%	0%	0%	18
	Collaboration is encouraged	among teach	ers and staff	50%		50%	(N=19)
	Collaboration is encouraged	among teach at	ers and staff this school.	50%		50%	(N=18)
	I feel respected and suppo	at orted by the p	this school.	50% 50%	333		(N=18) (N=18)
	I feel respected and suppo	at orted by the p	this school.		331		
	I feel respected and suppo	at orted by the p ninistrators at	this school. principal and this school.		339	6 17%	
	I feel respected and support other adm I feel respected and support	at orted by the p ninistrators at orted by other	this school. principal and this school.	50%	335	6 17% 39%	(N=18)
	I feel respected and support other adm I feel respected and support	at orted by the p ninistrators at orted by other	this school. principal and this school. r teachers at this school.	50% 61%	333	6 17% 39%	(N=18) (N=18)

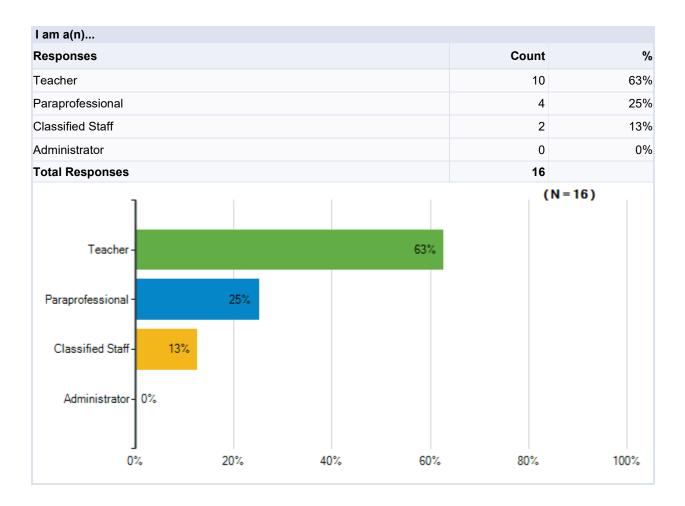
		Strongly Agree	Agree	Disagree	Strongly Disagree	Don't Know	Total Responses
	There is someone I can go to in my department/school to	13	5	0	0	0	
(a)	help me with a school problem.	72%	28%	0%	0%	0%	18
	There is someone I can go to	11	5	0	0	2	
b)	in my school/district to help me with a personal problem.	61%	28%	0%	0%	11%	18
	My principal/direct supervisor	9	5	3	1	0	
c)	interacts with me on a regular basis.	50%	28%	17%	6%	0%	18
	My principal/direct supervisor	11	7	0	0	0	
d)	My principal/direct supervisor is available when needed.	61%	39%	0%	0%	0%	18
		9	8	0	0	1	
e)	I ask for help when I need it.	50%	44%	0%	0%	6%	18
	There is someone I can go to to help n	in my departr ne with a scho	ment/school _ ool problem.	72'	%	28%	(N=18)
	There is someone I can go help me	to in my scho with a persor	ol/district to nal problem.	61%		28% 11% ((N=18)
	My principal/direct supervis		with me on a _ gular basis	50%	28%	17% 6% ((N=18)
	My principal/direct sup	pervisoris ava	ailable when needed.	61%		39% ((N=18)
	l as	sk for help wh	en Ineedit	50%	4	4% 6% ((N=18)

How strongly do you agree or disagree with each of the following statements?

Below are additional statements about the professional development you have received throughout your time with Lamar CISD. Strongly Strongly Total Agree Disagree Don't Know Disagree Agree Responses 10 7 0 0 0 LCISD offers quality (a) professional development 17 59% 41% 0% 0% 0% opportunities. I have been provided with professional development 9 9 0 0 0 (b) opportunities and/or training to meet the current 18 50% 50% 0% 0% 0% requirements and expectations of my job. 9 0 0 0 9 I feel prepared to meet the (c) 18 needs of my students. 50% 0% 0% 50% 0% 8 10 0 0 0 I am provided resources to (d) meet the needs of my 18 44% 56% 0% 0% 0% students. LCISD offers quality professional development 59% 41% (N=17) opportunities. I have been provided with professional development opportunities and/or training to meet the current -50% 50% (N=18) requirements and expectations of my job. I feel prepared to meet the needs of my students. -50% 50% (N=18) I am provided resources to meet the needs of my 44% 56% (N=18) students. 0% 20% 40% 60% 80% 100% Strongly Agree Disagree Strongly Disagree Don't Know Agree

		Strongly Agree	Agree	Disagree	Strongly Disagree	Don't Know	Total Responses
	All students have equitable	9	9	0	0	0	neepenee
a)	access and opportunity to succeed.	50%	50%	0%	0%	0%	18
	The district distributes	5	7	2	0	4	
b)	resources equitably to all schools in the district.	28%	39%	11%	0%	22%	18
	The district equitably	8	9	1	0	0	
c)	represents students and families of diverse backgrounds.	44%	50%	6%	0%	0%	18
	The district treats students	8	10	0	0	0	
d)	equitably.	44%	56%	0%	0%	0%	18
		6	11	0	0	1	
e)	Curriculum materials are culturally diverse.	33%	61%	0%	0%	6%	18
	All students have equitable		succeed.	50%		50%	(N=18)
	The district distribute	s resources eo schools ir	uitably to all the district.	28%	39% 1	11% 22% ((N=18)
	The district equitab familie	ly represents s es of diverse b	students and ackgrounds.	44%	50	1% <mark>6%</mark> ((N=18)
	The distric	t treats studen	ts equitably	44%	5	56% ((N=18)
	Curriculum mate	erials are cultur	rally diverse	33%	61%	6% ((N=18)
			L	20% 4	40% 60%	80% 100%	
			0%	20% -	00.0	00% 100%	

		Strongly Agree	Agree	Disagree	Strongly Disagree	Don't Know	Total Responses
	School leaders and staff at my student's school are	13	5	0	0	0	
a)	welcoming to families of all cultures.	72%	28%	0%	0%	0%	18
	School leaders and staff at my student's school are	13	5	0	0	0	
b)	welcoming to families of all economic backgrounds.	72%	28%	0%	0%	0%	18
	School leaders and staff at my student's school are	13	5	0	0	0	
c)	welcoming to families of all races/ethnicities.	72%	28%	0%	0%	0%	18
	School leaders and staff at my student's school are	13	5	0	0	0	
d)	welcoming to families of all religions.	72%	28%	0%	0%	0%	18
	School leaders and staff at my student's school are	13	5	0	0	0	
e)	welcoming to families who speak languages other than English.	72%	28%	0%	0%	0%	18
	School leaders and staff welcoming	at my student's to families of	s school are all cultures.	72	%	28% ((N=18)
	School leaders and staff welcoming to families of a	at my student's Il economic ba	s school are ackgrounds.	72	%	28% (N=18)
	School leaders and staff welcoming to famil	at my student's ies of all races	s school are //ethnicities.	72	%	28% (N=18)
	Colored and a lot f						
	School leaders and staff welcoming	to families of		72	%	28% ((N=18)
	School leaders and staff welcoming to families who sp	at my student's beak language	s school are s other than - English.	72	%	28% (N=18)
]			0000 10000	
			0%	5 20% 4	10% 60%	80% 100%	•

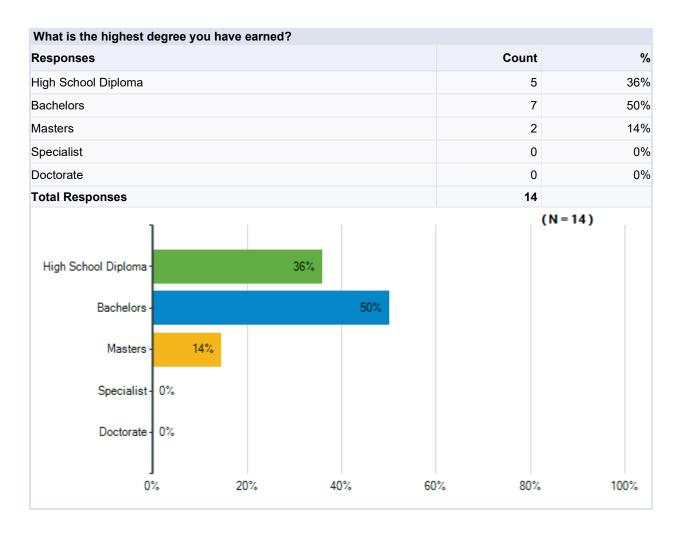


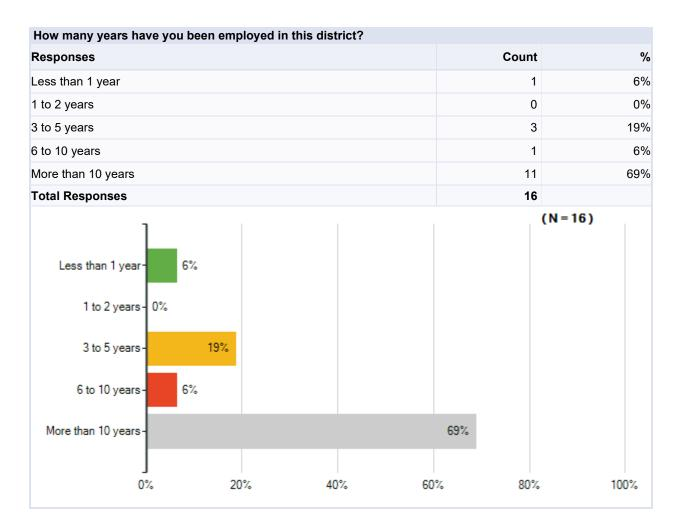
Responses				Count	%
Pre-Kindergarten				0	0%
Kindergarten				2	22%
Grade 1				2	22%
Grade 2				3	33%
Grade 3				5	56%
Grade 4				4	44%
Grade 5				4	44%
Grade 6				0	0%
Grade 7				0	0%
Grade 8				0	0%
Grade 9				0	0%
Grade 10				0	0%
Grade 11				0	0%
Grade 12				0	0%
Total Unique Responses				9	
Total Responses				20	
Pre-Kindergarten - Kindergarten - Grade 1 - Grade 2 - Grade 3 - Grade 3 - Grade 5 - Grade 6 - 0% Grade 7 - 0% Grade 8 - 0% Grade 9 - 0% Grade 10 - 0%	22% 22% 33	3% 44% 44%	56%		l = 9)
Grade 12 - 0%					

Note: Multiple answers per participant possible. Percentages added may exceed 100 since a participant may select more than one answer for this question.

Responses					Count	9
Language Arts					4	449
Mathematics					4	449
Science					3	33%
Social Studies					1	119
Foreign Languages					0	0%
Art, Music, Other Performing Arts					0	0%
Special Education					2	22%
English Language Learners					1	11%
Physical Education					0	0%
Career/Vocational					0	0%
Not Applicable					0	0%
Other (Please specify)					0	0%
Total Unique Responses					9	
Total Responses					15	
					(N=9)	
Language Arts -			44%			
Mathematics -			44%			
Science -		33	%			
Social Studies-	11%		_			
Foreign Languages -	0%					
Art, Music, Other Performing Arts						
Special Education -		22%				
English Language Learners -	11%					
Physical Education -						
Career/Vocational	0%					
Not Applicable -	0%					
Other (Please specify) -						
	 ,,	20%	10%	c0°*	00°	100%
05	0	20%	40%	60%	80%	100%

Note: Multiple answers per participant possible. Percentages added may exceed 100 since a participant may select more than one answer for this question.





Which of the following best descr	ibes your race	e/ethnicity?					
Responses					Count		%
Asian					0		0%
Native Hawaiian or Pacific Islander					0		0%
Black or African American					0		0%
Multi-Racial					0		0%
Hispanic or Latino					8		50%
White					8		50%
American Indian and Alaska Native					0		0%
Total Responses					16		
Asian - Native Hawaiian or Pacific Islander - Black or African American- Multi-Racial - Hispanic or Latino- White - American Indian and Alaska Native -	0% 0% 0%		50% 50%				
۲ ۵۵	% 20)% 4	0%	60%	80)%	100%